CORRELATIVE RELATIONSHIP OF PECTIN AND ASCORBIC ACID AT THE BIOTYPES OF THE SPECIES ROSA CANINA L. FROM BUKOVINA AREA

^{*1}Sorina Ropciuc¹, Ana Leahu¹, Mircea Oroian¹, Crețescu Iuliana²

¹Stefan cel Mare University of Suceava, Romania, Faculty of Food Engineering, 13th University Street, Suceava, Romania ² "Victor Babeş" University of Medicine and Pharmacy, Dept Funct Sc, 2 Eftimie Murgu Square, 300041, Timişoara

*Corresponding author: e-mail: <u>sorina.ropciuc@fia.usv.ro</u>

Abstract

The biological material under study is the pseudofruit of *Rosa canina* L. species, collected from 14 stations (Suceava-Palma) in the south of Bukovina. The pectin content analysis was made on average samples of reosehip collected in 2009 and 2010. The analyzed pseudofruit had a pectin content of 14.8% in the stations Pătrăuți, Dărmănești and 11.7% in the station Cajvana. The calculation of the variation coefficient (V%) for the observed biotypes in 2009-2010 provided the possibility of embedding the populations in the medium and homogeneous categories. The pectin content was analyzed in every station on the route Suceava - Palma and correlated to the amount of ascorbic acid in the rosehip powder. The values that express this correlation were determined by linear regression with a linear regression coefficient of $r^2 = 0.544$ which indicated a significant positive correlation.

Key words: pseudofruit, ascorbic acid, pectin.

INTRODUCTION

Pectin is a naturally occurring biopolymer that is finding increasing applications in the pharmaceutical and biotechnology industry. It has been used successfully for many years in the food and beverage industry as a thickening agent, a gelling agent and a colloidal stabiliser. Because the ability of pectins to form gel depends on the molecular size and degree of esterification (DE), the pectin from different sources does not have the same gelling ability due to variations in these parameters. Therefore, detection of a large quantity of pectin in a fruit alone is not in itself enough to qualify that fruit as a source of commercial pectin (Thakur et al., 1997).

At present, commercial pectins are almost exclusively derived from citrus peel or apple pomace, both by-products from juice (or cider) manufacturing. Pectin has applications in the pharmaceutical industry. Pectin favaorably influences cholesterol levels in blood. It has been reported to help reduce blood cholesterol in a wide variety of subjects and experimental conditions as comprehensively reviewed (Sriamornsak, 2001). Pectin acts as a natural prophylactic substance against poisoning with toxic cations. It has been shown to be effective in removing lead and mercury from the gastrointestinal tract and respiratory organs (Kohn, 1982).

Vitamin C is an antioxidant, along with vitamin E, beta-carotene, and many other plant-based nutrients. Antioxidants block some of the damages caused by free radicals, substances that damage DNA. The build-up of free radicals over time may contribute to the aging process and the development of health conditions such as cancer, heart disease, and arthritis.

MATERIAL AND METHOD

The biological material under study is the fruit of the species *Rosa* canina L., fruit whose scientific name is *Cynosbati fructus* and is harvested from spontaneous flora. We selected 14 observation stations on the route Suceava-Palma and in each station we marked three biotypes. The vegetal material was dried under natural conditions (a temperature of max. 25°C, natural ventilation) and was milled into rose hip powder.

Pectic acid precipitation by $CaCl_2$ and gravimetric determination of Ca pectate. To do this, the sample is boiled in a slightly acidic solution for the hydrolysis of protopectin. The resulting product was treated with NaOH. The result is the sodium salt of pectic acid. Pectic acid is released with an excess of a weak acid (acetic acid) and then precipitated with a solution of CaCl₂ in the form of calcium pectate.

From rosehip powder was determined the ascorbic acid. The amount of weighed sample is placed in a mortar, 20 cm³ metaphosphoric acid, 2% solution is milled as quickly as possible, and then transferred quantitatively into a 100 cm³ graduated cylinder. 2-5 cm³ acid extract is pipetted and distilled water is added in order to reach the volume of 5cm³. 1.3-1.4 cm³ sulfuric acid and 0.7 cm³ solution of sodium sulfide are mixed and allowed to rest for 10 - 15 minutes. Then we add 1 cm³ mercuric chloride solution, complete with distilled water up to the mark, then we mix and filter. From the filtrated solution 2-5 cm³ (V4) are pipetted in a 50 cm³ Erlenmeyer flask. We add an equal volume of buffer solution and we titrate with a solution of indophenolic dye.

Calculation: Vitamin C = $(V_1 - V_2)$ T V₃ 100/V₄ m , mg/100g Where:

 V_1 – the volume of 2-6-diclorphenolindophenol solution used for the direct titration of ascorbic acid and dehydroascorbic acid, in cm³

 V_2 – the volume of 2-6-diclorphenolindophenol solution used for the titration of the reducers, in cm³

T – the titer of the 2-6-diclorphenolindophenol soultion, in mg/l

 $V_3-\mbox{the volume}$ at which the studied sample amount was diluated, in \mbox{cm}^3

 V_4 – the volume of acid extract used for titration, in \mbox{cm}^3 , after the reduction with Na_2S

m - the amount of the analyzed product, in g

RESULTS AND DISSCUSIONS

The ascorbic acid in 2009 showed similar values at inter-population level, the average in stations being 545,08mg/100g. The minimum was obtained from fruits harvested in Costâna station (462,19 mg/100g). The highest content of vitamin C content was registered in the fruit harvested in Marginea station (Figure 1). In 2010, the ascorbic acid content station average was 544,43mg/100g (Figure 79). The lowest values were registered in Costâna (466.28 mg/100g) and Cajvana (477.82 mg/100g). A high content of vitamin C was registered in the stations Rădăuti (603.39 mg/100g) and Palma (592,87mg/100g) (Figure 2).

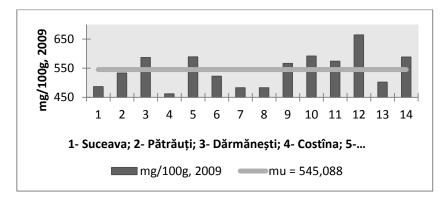


Figure 1. Vitamin C content variation in 2009

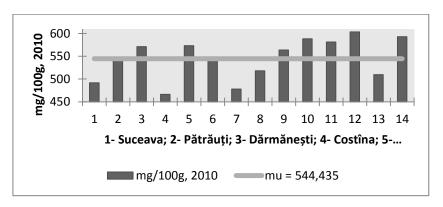


Figure 2. Vitamin C content variation in 2010

The descriptive analysis confirmed the homogeneous nature of the studied populations. The variation coefficient for vitamin C content in stations is between 10.62 (2009) and 8.25 (2010) as shown in Table 1.

Table 1. The descriptive analysis of the studied populations in vitamin C content 2009-2010VariablesStationsMin.Max.AverageStandardVariation

	,				i i forage	deviation	coefficient,
mg	/100g 2009	14	462.100	663.780	545.088	57.918	10.62
mg	/100g 2010	14	466.280	603.390	544.435	44.946	8.25

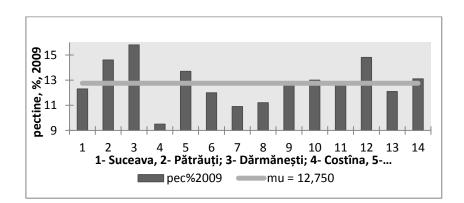


Figure 3. Pectine content variation in 2009 in the stations Suceava-Palma

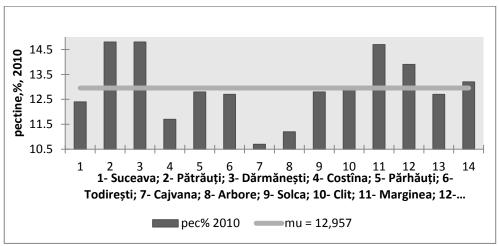


Figure 4. Pectine content variation in 2010 in the stations Suceava-Palma

Classification of stations on ranks depending on the vitamin C content of the pseudofruits, table 2.

Stations	The place occupied at stat	Rank	
Suceava	11	12	D
Pătrăuți	8	8	С
Dărmănești	5	6	В
Costîna	13	14	А
Părhăuți	3	5	Е
Todirești	9	9	А
Cajvana	12	13	А
Arbore	12	10	D
Solca	7	7	С
Clit	2	3	D
Marginea	6	4	В
Rădăuți	1	1	Е
Sucevița	10	11	D
Palma	4	2	А

Table 2. Stations classification on ranks by vitamin C content

In 2010, the analyzed fruits had a content of between 14.8% (in Pătrăuți and Dărmănești) and 11.7% (in Cajvana), Figure 4. The average content of pectin in the 14 stations is 12.97%. The amount of pectin determined by chemical analysis can be compared to previous studies in the

field. Pârvu (1997) indicates a content of 11-25% and foreign studies indicate a pectin content in the species *Rosa Canina L*. of 4,90- 5,26% (Mabellini A. et al., 2011).

The analysis of the main components for the vitanin C and pectine variables sperates the stations in two levels, on the right and on the left of the F1 axis. This indicates that the stations can be grouped by common characteristics. On the left there are the stations Rădăuti, Marginea, Dărmănesti, Clit and Palma. They have a high content of vitamin C, respectively pectine.

The stations Arbore and Costîna present data that differs from the common characteristics of the other stations, fact that isolares them from the other stations.

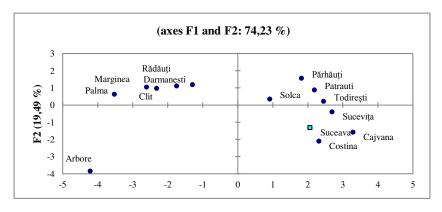


Figure 5. The analysis of the main components for the variables vitamin C and pectine content in the stations Suceava-Palma

The pectine content analyzed in each station on the route Suceava-Palma correlates significantly positive with the amount of vitamin C in rosehip powder obtained in the same stations. The values that express this correlation were determined by linear regression. The correlation coefficient r^2 is presented in the figures 6 and 7.

Vitamin C and pectine content correlate significantly positive in 2009. The linear regression coefficient indicates this correlation. In 2010 the studied variables correlated significantly positive. The correlation coefficient was $r^2 = 0.535$.

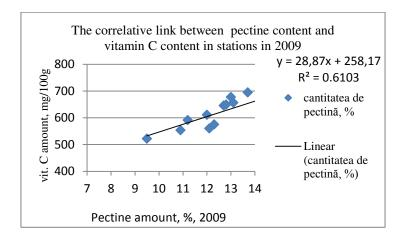


Figure 6. The correlative link between pectine content and vitamin C content in rosehip powder in the stations, in 2009

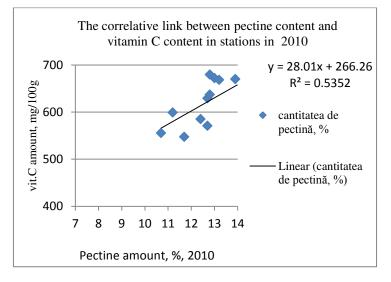


Figure 7. The correlative link between pectine content and vitamin C content in rosehip powder in the stations, in 2010

Concluzii

Rosehip is ruderal species, with ecological role, being included in restoring forest ecosystems, wildlife conservation, land improvement (Guner, Ozkan and Çomez, 2011; Demir and Özcan, 2001). The high content of pectin and vitamin C in the species pseudofruits offers the possibility of using rosehip

in food industry for the production of marmalade, syrup, jelly or infusion tea. It plays an important role in stimulating the immune system of the consumers.

Bibliography

1. Bozan, B., Sagdulaev, B.D., Kozar, M., Baser, K.H.C, 1998: Comparison of ascorbic and citric acid contents in *Rosa canina* L. fruit growing in the central Asian region. Chemistry of Compounds, vol. 34(6): 687-768

2.Cenusă, R., 2003: Cercetări asupra dinamicii vegetatiei forestiere (fenologie). Manuscris ICAS 12p

3. Demir, F., Ozcan, M., 2001: Chemical and technological properties of rose (*Rosa canina* L.) fruit grown wild in Turkey- Journal Food Eng. 47:333-336

4. Ercişli S., Eşitken A., 2010: Fruit characteristics of native rose hip (*Rosa spp.*) selections from the Erzurum province of Turkey. New Zealand Journal of Crop and Horticultural Science

5. Guner S.T., Ozkan K., Comez A., 2011: Key factors in the site selection of Rosa canina (L.) ű applying the generalized additive model. Polish Journal of Ecology 59(3), 475-482

6.Ozkan K, Bilir N., 2008: Influence of soiland topographical characteristics on spatial distribution of wild rosa (*Rosa canina* L.) and its indicator species in Beysehir watershed, Mediterrian region. Journal the Malaysian Forester, 71: 87–96

7. Kohn, R. ,1982: Binding of toxic cations to pectin, its oligomeric fragment and plant tissues. Carbohydrate Polymers, 2, pp. 273-275.

8.Šindrak, Z., Jemrić, T., Baričević, L., Han Dovedan, I, Fruk, G., 2012: Fruit quality of dog rose seedlings (*Rosa canina* L). Journal of Central European Agriculture 13(2), 321-330

9. Sriamornsak, P.,2001-2002: Pectin: The role in health. Journal of Silpakorn University, 21-22, pp. 60-77.

10. Thakur, B.R., et al. ,1997: Chemistry and uses of pectin – A review. Critical Reviews in Food Science and Nutrition, 37, pp. 47-73.